

Data Sheet

Single-Phase Direct Connected Energy Meter RISH ED1100











Version No.: D 11/23

www.rishabh.co.in



Overview:

RISH ED1100 is a modern Single Phase Direct Connected Energy Meter designed for intended use in residential, commercial and light industrial Electrical Energy Metering. The meter is engineered using advanced microcontroller technology and is suitable for electrical parameter measurement and monitoring in 1 Phase 2 Wire Networks. The meter is available in 63 and 100 A maximum current measurement range on direct connection. It supports Tariff Counters selectable via Digital Input or MODBUS Communication. It displays parameters on bright intuitive LCD and also has Pulse Outputs and Impulse LED for energy monitoring. It has inbuilt industry standard MODBUS RTU for remote monitoring. Meter housing is standard Din Rail Mount that allows ease of installation.

Product Features:

Direct Connection Meter:

The Meter can safely measure 63A or 100A maximum current on direct connection, eliminating the use of expensive external CT for high current networks. Meter is also self-powered thus offer simplified connections.

Measured Electrical Parameters:

The Meter is primarily for bidirectional Active, Reactive and Apparent Energy measurement but it also accurately measures important electrical parameters like Voltage, Current, Frequency, Active, Reactive and Apparent Power, and Power Factor in Single Phase Networks. The measured parameters can be viewed on display and MODBUS for remote viewing.

Demand:

The Demand parameter for Active Power (Import/Export), Reactive Power (Import/Export), Apparent Power and Current are calculated as per configurable Demand Integration time.

Pulse Outputs(Optional):

The Meter has two opto-isolated Pulse Outputs (SO) that can be configured for any one of the Active (Import/Export), Reactive (Import/Export/Inductive/Capacitive) Energy parameter. The pulse width and rate of pulse out is onsite programmable.

Impulse LED:

The meter has Impulse LED which flash at rate of 1000 IMP/kWh indicating the Active Energy consumption.

Digital Input (Optional):

The meter has one Digital Input (DI) dedicated for selection of active tariff T1 and T2. The opto-isolated DI is rated for a wide range of AC/DC voltage for operation.

Front Keys:

Two keys are provided for easy navigation and accessibility of different parameters and onsite programming of the meter.

Remote Communication (Optional):

The Meter provides RS485 communication based on MODBUS protocol for remote data acquisition of measurement data and configuration. MODBUS parameters baud rate, device address and parity-stop bits are programmable.

LCD:

The LCD has bold seven segment digits with bright white backlit for display of measurement parameters. Special symbols, units and bar graph are provided for effective display and easy onsite configuration. Indications for communication status, active tariff, pulse outputs are available on screen. Measurement screen can be set as automatic scrolling or manual scrolling.

Multi tariff:

The meter has Tariff Counters for energy accumulation which are selectable via Digital Input or via MODBUS Communication. Energy for tariff are Active Energy (Import/Export/Total), Reactive Energy (Import/Export/Total) and Apparent Energy.

Compliance to Standards:

National / International Standards are complied Accuracy Standard : EN50470-1, 3 (MID)

IEC62053-21, 23 (IEC)

IP for water & dust: IEC 60529 Plastic Flammability Standard: UL 94

Datasheet subject to change without notice





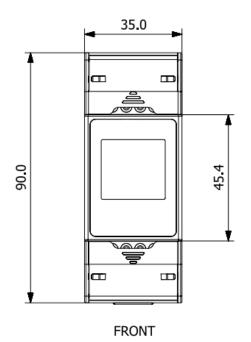


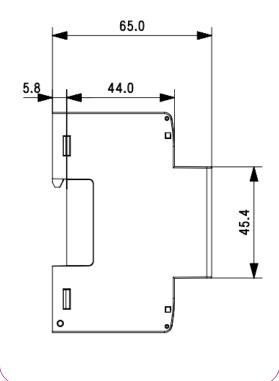


Page No.: 1 www.rishabh.co.in Version No.: D 11/23

Data Sheet RISH ED1100

Dimensions Details:





Technical Specifications:

Input :	
Reference Voltage (Un)	230 VLN
Operating Voltage Range	184 - 276 VLN
Power consumption in Voltage Circuit	< 2 W (7 VA)

Current Measurement Parameters	63 A Model	100 A Model
Starting Current (I _{st} = 0.04*I _{tr})	20 mA	20 mA
Minimum Current (I _{min} = 0.5*I _{tr})	250 mA	250 mA
Transitional Current (I _{tr})	0.5 A	0.5 A
Reference Current (I _{ref} = 10*I _{tr})	5 A	5 A
Maximum Current (I _{max} > 50*I _{tr})	63 A	100 A
Operating Current Range	0.25-5 A (63 A)	0.25-5 A (100 A)
Short time Over-current	30*I _{max} for half-	cycle at 50 Hz
Power consumption in Current Circuit	<1 VA	

Frequency 50/60 Hz

Auxiliary Supply:

Self Powered Туре

Reference Conditions for Accuracy: Reference Temperature 23°C ± 2°C Input Voltage Un ± 1% Input Waveform Sinusoidal (Distortion Factor <2%)

	Input Frequency	50 Hz ± 0.3%
	Accuracy:	
	Active Energy (Import/Export)	Class B as per EN50470-3
		Class 1 as per IEC 62053-21
	Reactive Energy (Import/Export)	Class 2 as per IEC62053-23
	Apparent Energy	± 1.0 %
	Voltage	± 0.5% of of range max
	Current	± 0.5% of Nominal value

Frequency ± 0.2% of Mid frequency Active Power ± 1% of range max Reactive Power ± 1% of range max Apparent Power ± 1% of range max Power Factor ±1% of unity

Pulse Outputs:

So1 and SO2 Passive Opto-isolated **Contact Ranges** 5-27V DC, 27 mA DC (max) **Pulse Duration** 60, 100 and 200 millisecond Pulse Rate 1, 10, 100, 1000 pulse per kWh/kVARh

Impulse LED:

Impulse Rate 1000 pulse per kWh

Communication Interface:

Protocol RS485 MODBUS Baudrate 2.4 / 4.8 / 9.6 / 19.2 / 38.4 kbps Data Width Parity - Stop Bits None -1 / None -2/ Even -1 / Odd -1 < 300 millisecond Response Time

Datasheet subject to change without notice.





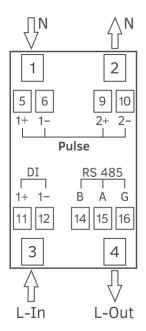




Version No.: D 11/23 Page No.: 2 www.rishabh.co.in

Data Sheet RISH ED1100

Connector Details:



Display Ranges :	
Active Energy	0.01-99999.99 kWh
Reactive Energy	0.01-99999.99 kVARh
Apparent Energy	0.01-99999.99 kVAh
Active Power	0-99999 W
Reactive Power	0-99999 VAR
Apparent Power	0-9999 VA
Digital Input :	
0 V	Low
20 300 VAC / 10 60 VDC	High
Installation :	
Installation	Indoor
Enclosure	IP51 (IEC 60529: 1989)
Housing	2 Module DIN 43880
Dimensions	35 mm X 90 mm X 65 mm
Weight	250 gm
Mounting	35 mm DIN Rail
Safety :	
Safety Standard	According to EN50470-1 (MID)
EMC standard	IEC61326 (IEC)
Installation Category	III
Protective Class	II (EN 50470-1) (MID) / IEC61010 (IEC)
Pollution Degree	2
High Voltage Test	4 kV AC for 1 minute
Impulse Voltage Withstand	6.0 kV (1.2 microsecond waveform)
Housing Flame Resistance	Flammability Class V-0 acc. to UL 94, Self Extinguishing, Non Dripping, free of
	Halogen
Environmental Conditions :	
Mechanical Environment	M1
Electromagnetic Environment	E2
Operating Temperature	-25°C to +55°C
Storage/Transport Temperature	-40°C to +70°C
Relative Humidity	0 90% (Non Condensing)
Altitude	<2000 m max
Wiring Guidelines:	
Current Input Wire Size	50 mm ²
Current/Voltage Tightening Torque	3 Nm
RS485 / SO / DI Wire Size	0.1 to 2.5 mm ²
	(Solid/Stranded with pin type lug)
Rs485 / SO / DI Tightening Torque	0.3 to 0.4 Nm

Datasheet subject to change without notice











Measured Parameter:

✓ : Available

*: Not Available

Sr No	Parameters	1 Phase 2 Wire
1.	Import Active Energy	✓
Export Active Energy		✓
3.	Total Active Energy	✓
4.	Import Reactive Energy	✓
5.	Export Reactive Energy	✓
6.	Total Reactive Energy	✓
7.	Apparent Energy	✓
8.	Tariff 1 Import Active Energy	✓
9.	Tariff 1 Export Active Energy	✓
10.	Tariff 1 Total Active Energy	✓
11.	Tariff 1 Import Reactive Energy	✓
12.	Tariff 1 Export Reactive Energy	✓
13.	Tariff 1 Total Reactive Energy	✓
14.	Tariff 1 Apparent Energy	✓
15.	Tariff 2 Import Active Energy	✓
16.	Tariff 2 Export Active Energy	✓
17.	Tariff 2 Total Active Energy	✓
18.	Tariff 2 Import Reactive Energy	✓
19.	Tariff 2 Export Reactive Energy	✓
20.	Tariff 2 Total Reactive Energy	✓
21.	Tariff 2 Apparent Energy	✓
22.	Partial Import Active Energy	✓
23.	Partial Export Active Energy	✓
24.	Partial Total Active Energy	✓
25.	Partial Import Reactive Energy	✓
26.	Partial Export Reactive Energy	✓
27.	Partial Total Reactive Energy	✓
28.	Partial Apparent Energy	✓
29.	Max Import kVA Demand	✓
30.	Max Current Demand	✓
31.	Max Export kVA Demand	✓
32.	Max Import kW Demand	✓
33.	Max Export kW Demand	✓
34.	Max Import kVAR Demand	✓
35.	Max Export kVAR Demand	✓
36.	Voltage	✓
37.	Current	✓
38	Frequency	✓
39.	Active Power	✓
40.	Reactive Power	✓
41.	Apparent Power	✓
42.	Power Factor	✓
43.	Number of Interruptions	✓

Datasheet subject to change without notice



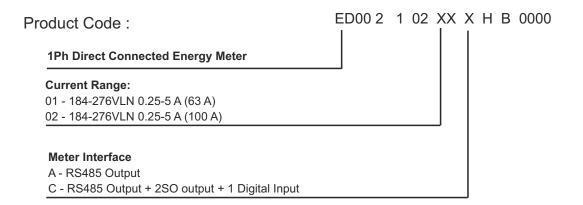






Page No.: 4 www.rishabh.co.in Version No.: D 11/23

Order Code:



Order Code Example:

ED00-210202CHB0000

Ed1100 1 Phase Direct Connected Energy Meter with 184-276VLN 100A RS485 + 2SO Output +1 Digital Input

Datasheet subject to change without notice











